
Vacuum generators VAD/VAK

FESTO



Key features

Product overview

All Festo vacuum generators have a single-stage design and operate according to the Venturi principle. The product series described below have been designed for a wide range of applications.

The different performance classes of the individual product series make it possible to select vacuum generators tailored to suit the specific requirements of each application.

Standard and inline ejectors

VN





- Nominal width
 0.45 ... 3 mm
- Max. vacuum 93%
- Temperature range 0 ... +60°C
- A range of extremely effective generators suitable for use directly in the workspace
- Available as a straight or T-shaped design
- Minimal space required
- · Low cost
- · No wearing parts
- Extremely fast evacuation time
- · Optional vacuum switch
- Optional additional functions:
 - Integrated ejector pulse
 - Electrical control for vacuum ON/OFF
 - Combination of ejector pulse and actuation

VAD/VAK





- Nominal width
 0.5 ... 1.5 mm
- Max. vacuum 80%
- Temperature range
 −20 ... +80°C
- Range of vacuum generators with sturdy aluminium housing
- VAK-...: integrated volume,
 VAD-...: connection for external volume
- Maintenance-free
- VAK: reliable setting down of workpieces

Datasheets → Internet: ovem

Datasheets → Internet: vadm

Key features

Compact ejectors OVEM



- Nominal width 0.45 ... 2 mm
- Max. vacuum 93%
- Temperature range
 0 ... +50°C
- Compact design
- Minimal installation effort
- Short switching times
- Integrated solenoid valves for vacuum ON/OFF and ejector pulse
- · Filter with display
- Vacuum sensor with LCD display for continuous monitoring of the entire vacuum system
- Optional air saving function
- Reliable setting down of workpieces
- Blocking of multiple vacuum generators on a common supply manifold

VADM/VADMI



- Nominal width
 0.45 ... 3 mm
- Max. vacuum 85%
- Temperature range 0 ... +60°C
- · Compact design
- · Minimal installation effort
- Short switching times
- Integrated solenoid valve (on/off)
- · VADMI: additional integrated solenoid valve for ejector pulse
- · Filter with display
- Optional air saving function
- · Optional vacuum switch
- Reliable setting down of workpieces

VAD-M Datasheets → Internet: vad-m



- Nominal width 0.7 ... 2 mm
- Max. vacuum
 85%
- Temperature range 0 ... +40°C
- Compact design
- · Minimal installation effort
- · Short switching times
- Integrated solenoid valve (on/off)
- VAD-M-I: additional integrated solenoid valve for ejector pulse
- Reliable setting down of workpieces

Vacuum generators

Key features

At a glance

- Compressed air flowing from 1 to 3 generates a vacuum at port 2 in accordance with the ejector principle.
- The low exhaust noise during blowing can be further dampened by using a silencer in port 3.
- Workpieces can be picked up in any position. When the compressed air is switched off, suction stops and the vacuum breaks down.

Vacuum generator VAD-... without ejector pulse



- Workpieces can be picked up in any position
- Sturdy and resistant to external influences
- Easy to install
- No moving parts, maintenance-free
- Connecting threads and mounting holes available

- During suction with vacuum generator VAK, a volume of approx. 32 cm³ is filled
 with compressed air; this creates an ejector pulse when the input pressure is
 switched off, reliably releasing the workpiece from the suction cup.
- Max. switching frequency approx. 10 Hz at 6 bar and approx. 1 m suction line.

Vacuum generator VAK-... with ejector pulse



- Quick and reliable setting down of parts via an ejector pulse from a pre-filled reservoir
- Robust vacuum generator for a broad field of applications
- Optional silencer

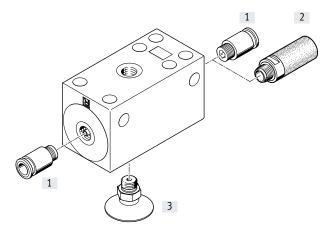
Type codes

001	Series	
VAD	Vacuum generator	
VAK	Vacuum generator with ejector pulse	

002	Pneumatic connection					
M5	M5 Female thread M5					
1/8	Female thread G1/8					
1/4	Female thread G1/4					
3/8	Female thread G3/8					

Vacuum generators VAD/VAK

Peripherals overview



Mou	Mounting attachments and accessories					
		→ Page/Internet				
[1]	Push-in fitting	quick star				
	QS .					
[2]	Silencers	u				
	U/UC					
[3]	Suction cups	vas				
	VAS/VASB					
-	Suction gripper	esg				
	ESG					
-	Suction cup holder	esh				
	ESH					
-	Suction cup	ess				
	ESS					



- **l** - Temperature range −20 ... +80°C



Operating pressure

1.5 ... 10 bar



General technical data								
Туре	VAD	VAD						
Size	M5	G1/8	G1/4	G3/8	G1/4			
Nominal width of Laval nozzle [mm]	0.5	0.8	1	1.5	1			
Ejector characteristics	High vacuum							
Max. vacuum [%]	80	80						
Pneumatic connection 1	M5	G1/8	G1/4	G3/8	G1/4			
Vacuum port	M5	G1/8	G1/4	G3/8	G1/4			
Pneumatic connection 3	M5	G1/8	G1/4	G3/8	G1/4			
Design	T-shape	T-shape						
Integrated function	-	- Ejector pu						
Type of mounting	Via through-hole	Via through-hole						
Mounting position	Any	Any						

Operating and environmental conditions							
Operating pressure [bar]		1.5 10					
Operating medium		Compressed air to ISO 8573-1:2010 [7:4:4]					
Note on the operating/		Lubricated operation possible (in which case lubricated operation will always be required)					
pilot medium							
Ambient temperature	[°C]	-20 +80					
Temperature of medium [°C]		-20 +80					
Corrosion resistance class CRC ¹⁾		2					

¹⁾ Corrosion resistance class CRC 2 to Festo standard FN 940070

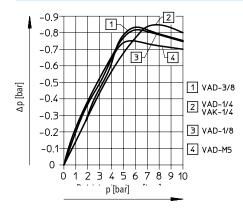
Moderate corrosion stress. Indoor applications in which condensation can occur. External visible parts with primarily decorative surface requirements which are in direct contact with a normal industrial environment.

Switching time [s] as a	function of vacuum [t	oar] at operating pro	essure 6 bar and measurem	ent volume 1 l		
Type Size		VAD	VAK			
		M5 G1/8		G1/4	G3/8	G1/4
Evacuation						
At vacuum	0.2 bar	1.3	0.51	0.29	0.142	0.29
	0.4 bar	3.53	1.38	0.745	0.35	0.745
	0.6 bar	8.18	3.41	1.69	0.817	1.69
	0.8 bar	26.6 ¹⁾	11.67	4.041)	2.72	4.041)
Pressurisation						
At vacuum	0.2 bar	2.8	0.89	0.61	0.265	-
	0.4 bar	3.8	1.3	0.89	0.372	-
	0.6 bar	4.65	1.64	1.12	0.46	-
	0.8 bar	5.45	1.98	1.32	0.536	-

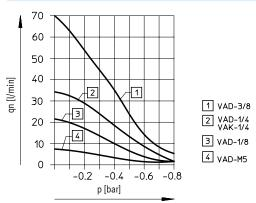
¹⁾ At 0.75 bar vacuum

Materials	ials				
Housing	Die-cast aluminium				
Note on materials	Free of copper and PTFE				

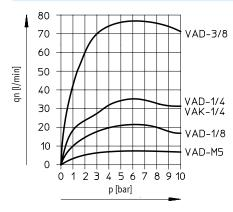
Vacuum Δp as a function of operating pressure p



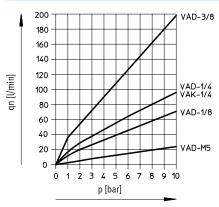
Suction capacity qn as a function of vacuum p



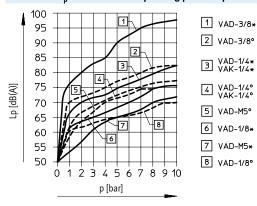
Suction capacity qn as a function of operating pressure p



Air consumption qn as a function of operating pressure p



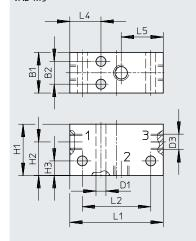
Noise level L_{p} as a function of operating pressure p



 $[\]star$ = without silencer; $^{\circ}$ = with silencer

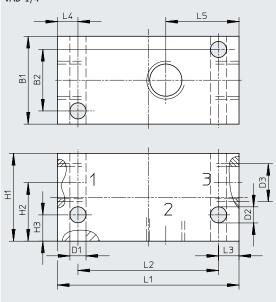
Dimensions

VAD-M5



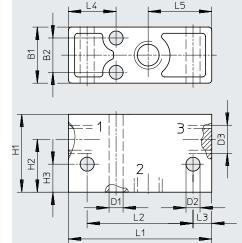
- 1 Supply port
- 2 Vacuum port
- 3 Exhaust





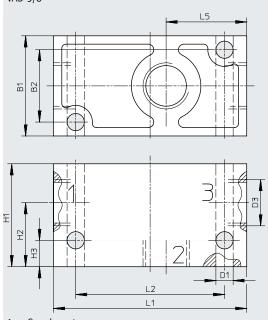
- 1 Supply port
- 2 Vacuum port
- 3 Exhaust





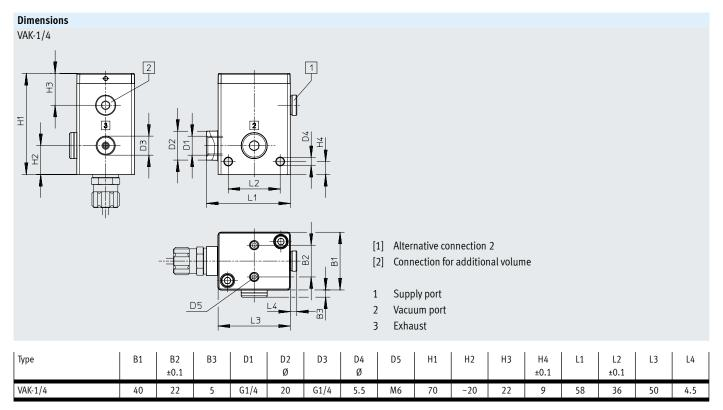
- 1 Supply port
- 2 Vacuum port
- 3 Exhaust

VAD-3/8



- 1 Supply port
- 2 Vacuum port
- 3 Exhaust

Туре	B1	B2	D1 Ø	D2 Ø	D3	H1	H2	Н3	L1	L2	L3	L4	L5
VAD-M5	13	7.3	3.2	-	M5	16.5	10.8	4.7	30	22	-	10	13.5
VAD-1/8	18	11	4.5	4.5	G1/8	25	17	9	46	34	6	15.3	20.4
VAD-1/4	30	21	5.5	5.5	G1/4	30	20	9	62	48	7	7	25
VAD-3/8	36	26	6.2	-	G3/8	37	23	9.5	69.5	53.5	-	-	29



Ordering data								
Pneumatic connection	Nominal width of Laval nozzle	Weight	Part no.	Туре				
	[mm]	[g]						
Without ejector pulse								
M5	0.5	14	19293	VAD-M5				
G1/8	0.8	40	14015	VAD-1/8				
G1/4	1	90	9394	VAD-1/4				
G3/8	1.5	155	19294	VAD-3/8				
With ejector pulse								
G1/4	1	265	6890	VAK-1/4				